

# SLS-WHT-6951

#### SPECIFICATION DATA SHEET

#### PRODUCT DETAILS

PRODUCT DETAILS								
Manufacturer :	Jaquar	Туре:	Wall hung WC (water closet)					
Range	Solo	Flush valves	Regular, Dual & I Flush advantages					
Colour:	White	Material:	Ceramic - Vitreous China					
Outlet	Vertical	BOM doc.NO.	JSW/12/2017/0122					
	7							

Technical Details: Internal diameter of inlet hole Ø 58 +2 -1 mm

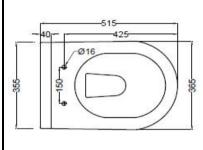
External diameter of outlet hole Ø 100 +5 -2 mm

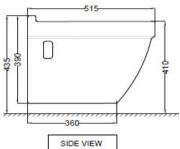
ARTICLE NAME: WALL HUNG WC

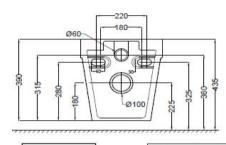




### TECHNICAL DIMENSIONS







IEW BACK VIEW

ALL DIMENSIONS ARE IN MM. (TOLERANCE ± 5 MM)

PRODUCT DIMENSIONS				USP					
Length (mm)	Width (mm)	Height (mm)	Net weight (kg)	Davi Bira Anti Carra Clara					
365	515	390	22.9	Box Rim , Anti Germ Glaze					
ACCESSORIES PROVIDED									
PP soft Close seat cover				SLS-WHT-6101PP					
Inlet & Outlet gasket				ZPS-WHT-GK01					
ACCESSORIES RECOMMENDED									
Rag bolt				ZPS-SNS-RB01 & ZPS-MST-RB02					
Concealed cistern model no				JCS-WHT-2400S,2400FS,2400WS					





# CARE AND CLEANING GUIDELINES

- \* Vitreous china sanitary ware products are fragile in nature and need to be handled with care (to avoid personal injury) at all times during its storage, handling, installation and use thereafter.
- $\bigstar$  The product is heavy and it is recommended that two persons hold it while it is being fixed.
- $\bigstar$  Carefully inspect the new product for damage before installation.
- $\bigstar$  Risk of product damage. Over tightening may cause breakage or chipping of vitreous china.
- ★ Risk of external leakage. Do not lift or rock the bowl after placement.
- ★ Always test your cleaning solution on an inconspicuous area on the product before applying it to the entire surface.
- ★ Do not allow cleaners to sit or soak on the product.

Date Revision/Version

- ★ Use a soft, dampened sponge or cloth to clean. Never use abrasive material like a bristle brush or scouring pad.
- $\bigstar$  Wipe surfaces clean and rinse completely with water immediately after applying cleaners.
- ★ Clean Chrome, stainless steel surfaces once a week. Do not use cleaners containing chloride on chrome, stainless steel. If used, rinse the surface immediately to prevent corrosion.
- ★ Wherever chrome plating is used on the products, use only warm water to clean and then dry with a soft cloth.

## CERTIFICATION

Compliance: IS 2556.2:2004, IS 2556.1:1994, EN 997:2012+A1

All technical dimensions are in accordance to British standards, Bureau of Indian Standards

PACKAGING DETAIL				LOADING PALLET DETAIL				
Length (mm)	Width (mm)	Height (mm)	Gross Weight(kg)	Length (mm)	Width (mm)	Height (mm)	No of pieces on pallet	
535	445	420	27.00	1140	1140	2285	16	
	JP JP							
Prepared By		Controlled By		Verified By		Approved By		
Designer	Quality control			Product Manager		Sanitaryware Head		

Plotter Updated on Month

10-Jul

Year

2018