

VGS-WHT-81953UF

SPECIFICATION DATA SHEET

PRODUCT DETAILS

1100001 2211110						
Manufacturer :	Jaquar	Туре:	Wall hung WC (water closet)			
Range	Vignette	Flush valves	Regular, Dual & I Flush advantages			
Colour:	White	Material:	Ceramic - Vitreous China			
Outlet	Vertical	BOM doc.NO.	JSW/12/2017/0147			
	T. 11:					

Internal diameter of inlet hole \emptyset 58 +2 -1 mm Technical Details:

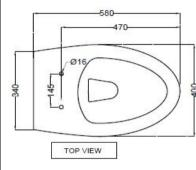
External diameter of outlet hole Ø 100 +5 -2 mm

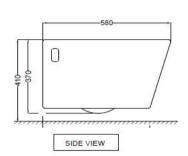
ARTICLE NAME: WALL HUNG WC

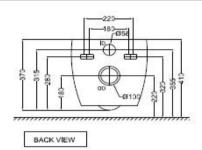




TECHNICAL DIMENSIONS







ALL DIMENSIONS ARE IN MM (TOLERANCE ± 5 MM)

PRODUCT DIMENSIONS				USP		
Length (mm)	Width (mm)	Height (mm)	Net weight (kg)	Rimless bowl design, Water efficient 2.5/4.2 Ltr flushing, Heavyduty seat cover,		
400	580	370	29.40	Anti germ glazing. Best suitable for bigger bathrooms		
ACCESSORIES PROVIDED						
UF soft Close seat cover			•	VGS-WHT-8101UF		

Inlet & Outlet gasket ZPS-WHT-GK01 Side cap ZPS-WHT-SC01 ACCESSORIES RECOMMENDED ZPS-MST-RB07 Rag bolt

Concealed cistern model no



CARE AND CLEANING GUIDELINES

- * Vitreous china sanitary ware products are fragile in nature and need to be handled with care (to avoid personal injury) at all times during its storage, handling, installation and use thereafter.
- ★ The product is heavy and it is recommended that two persons hold it while it is being fixed.
- \bigstar Carefully inspect the new product for damage before installation.
- \bigstar Risk of product damage. Over tightening may cause breakage or chipping of vitreous china.
- \bigstar Risk of external leakage. Do not lift or rock the bowl after placement.
- ★ Always test your cleaning solution on an inconspicuous area on the product before applying it to the entire surface.
- ★ Do not allow cleaners to sit or soak on the product.
- ★ Use a soft, dampened sponge or cloth to clean. Never use abrasive material like a bristle brush or scouring pad.
- \bigstar Wipe surfaces clean and rinse completely with water immediately after applying cleaners.
- ★ Clean Chrome, stainless steel surfaces once a week. Do not use cleaners containing chloride on chrome, stainless steel. If used, rinse the surface immediately to prevent corrosion.
- ★ Wherever chrome plating is used on the products, use only warm water to clean and then dry with a soft cloth.

CERTIFICATION

Compliance: IS 2556.2:2004, IS 2556.1:1994, EN 997:2012+A1:MS 1522:2015/SASO 1473:2016/CE







All technical difficults are in accordance to british standards, bureau of indian standards								
PACKAGING DETAIL				LOADING PALLET DETAIL				
Length (mm)	Width (mm)	Height (mm)	Gross Weight(kg)	Length (mm)	Width (mm)	Height (mm)	No of pieces on pallet	
590	440	470	33.25	1140	1140	2285	16	

\sim	
	100
	Or



O.					
Prepared By	Controlled By	Verified By	Approved By		
Designer	Quality control	Product Manager	Sanitaryware H	lead	
Date					
Revision/Version 1		Plotter Updated on Month	22-Aug	Year	2019
	<u> </u>	<u> </u>	•	•	•